


MONTHLY MEMBERSHIP PROGRESS REPORT

District 14 L

Results as of: 2/28/2017

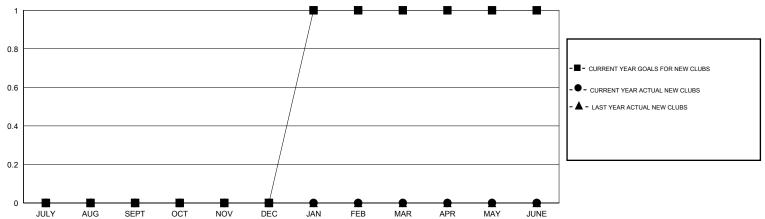


LOCATION PENNSYLVANIA

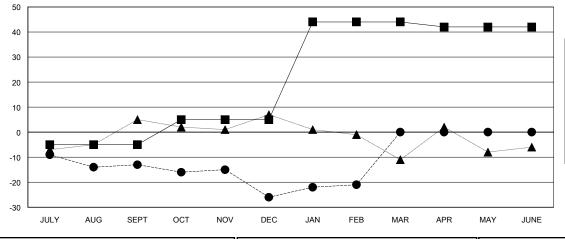
GMT CA

Clubs			Members				
RESULTS FOR 2016-2017				RESULTS FOR 2016-2017			
QUARTER	NEW CLUB GOAL	NEW CLUBS	DROPPED CLUBS	QUARTER	NEW MEMBER GROWTH NET GOAL (not reinstated or transfers)	NEW MEMBER GROWTH ACTUAL (not reinstated or transfers)	DROPPED MEMBERS ACTUAL (including transfers)
JULY/AUG/SEPT	0	0	0	JULY/AUG/SEPT	-5	16	29
OCT/NOV/DEC	0	0	0	OCT/NOV/DEC	10	18	31
JAN/FEB/MAR	1	0	0	JAN/FEB/MAR	39	20	15
APR/MAY/JUNE	0	0	0	APR/MAY/JUNE	-2	0	0

GOALS AND ACTUAL NEW CLUBS CUMULATIVE



GOALS AND ACTUAL MEMBERS CUMULATIVE



■-	NEW MEMBER GROWTH NET GOAL

NEW MEMBER GROWTH ACTUAL - LAST YEAR MEMBERSHIP ACTUAL

838 (77.66%)

241 (22.34%)

DROPPED CLUBS: 0		19 CLUBS OF 41 ADDED 1 OR MO NEW MEMBERS
DROPPED MEMBERS		
DECEASED	22	CLICK HERE FOR CUMULATIVE
CLUB CANCELLED	0	MEMBERSHIP DATA
OTHER	53	
TOTAL	75	

19 CLUBS OF 41 ADDED 1 OR MORE	
NEW MEMBERS	
	ı

FEMALE
TOTAL FAMILY LINIT N

TOTAL FAMILY UNIT MEMBERS	223
FAMILY MEMBERS PAYING HALF	115

GENDER DISTRIBUTION

MALE